Allina Health River Falls Area Hospital River Falls Chamber Town Hall

June 23, 2020

Helen Strike – president Regina and River Falls Hospitals

How seasonal flu and Covid-19 compare

FLU COVID-19 Bottom of the range R0 number Estimate of how many people will be infected by an average individual with the disease Top of the range 1.3 2-2.5 Incubation time The time from exposure to first symptoms 1-4 1-14 Hospitalization rate Average percentage for total cases 2% 19% Case fatality rate Percentage of reported .1% or less 1-3.4% deaths among total cases



National Stats

TOTAL CASES

2,275,645

27,616 New Cases*

*Compared to yesterday's data

TOTAL DEATHS

119,923

308 New Deaths*

About the Data

 23 state experiencing an uptick in cases and ICUs in South Florida, Arizona, Texas and Southern California are nearing capacity



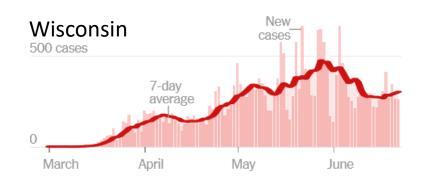
State and County Incidence

180

PIERCE COUNTY Public Health

By The New York Times Updated June 23, 2020, 7:52 A.M. E.T.





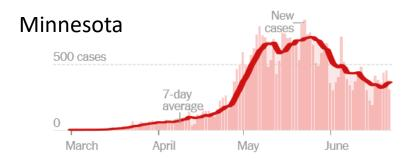
TOTAL CASES

25,181

DEATHS

745

Includes confirmed and probable cases where available



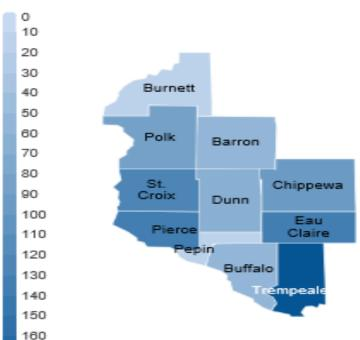
TOTAL CASES

33,259

DEATHS

1,416

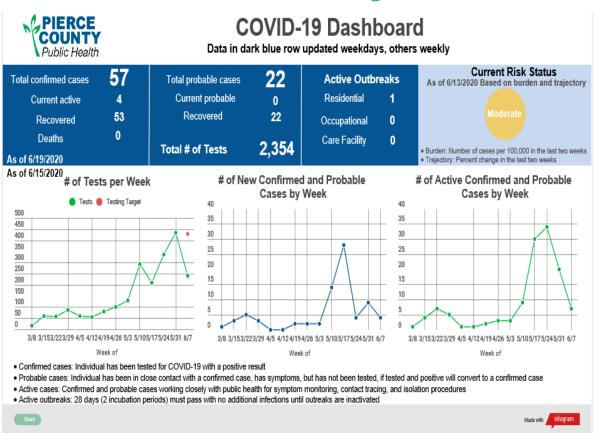
Includes confirmed and probable cases where available



Rates allow comparison in different size populations. If each county had the same population the number here is how many cases they would currently have.



County COVID-19 Dashboards





Total Confirmed Cases

***137**

Total Hospitalized

Total Hospitalized ICU

Total Negative Tests Deaths

Total Recovered

Source: St. Croix County Public Health

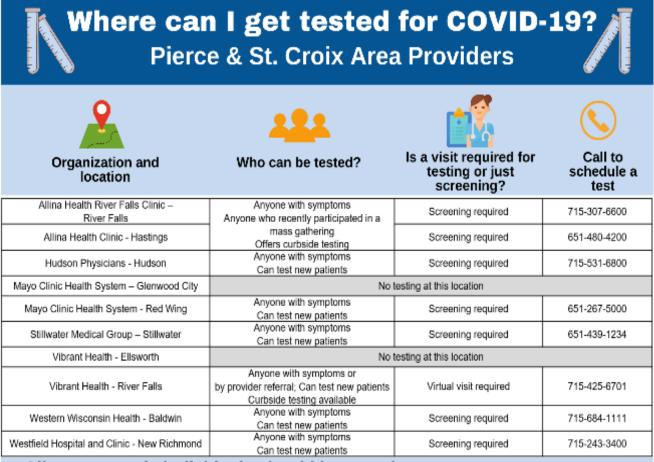
Date Reported: 6/22/2020

MA OU-OU-8





Where can I get tested in and near River Falls?



All symptomatic individuals should be tested

Symptoms of COVID-19 include: fever, cough, chills, shortness of breath, sore throat, runny nose, fatigue, muscle aches, loss of taste and/or smell, nausea, abdominal pain, and diarrhea.







What does the modelling show now?

Modeling

- Key inputs from 5 epidemiologic models are incorporated into Allina's internal forecasted demand which drives surge capacity planning
- Models are actively updated as new data becomes available

Projected Peak/Plateau: Wisconsin and Minnesota seeing a downward trend and will hopefully maintain at a level that allows us to manage safely

- Surge capacity and workforce planning complete
- Bringing Care Back Safely in Wisconsin and Minnesota

What's Happening at Allina Health:

- Universal Masking of employees, patients and visitors
- Full screening of all employees, patients and visitors including temperature
- From Virtual Care



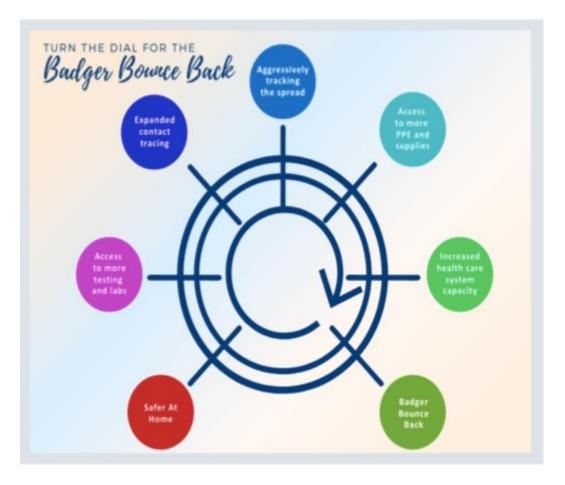
to Safe In Clinic Care keeping virtual

- Continued restriction of visitors to hospitals or clinics but should see less restrictions soon
- Bring Back Care Safely Need to do Surgery, procedures and imaging

What's happening in River Falls Area Hospital and Clinic?

- Tiered Approach to Surge Planning well prepared and ready
- Extensive training of Nurses, Respiratory Therapists and Physicians for Covid19 and expanded roles
- Virtual Teams for ED, ICU and MS using Ipads for communication with patients under investigation
- Virtual visits with increasing in-person visits to our Non Respiratory Clinic with preop testing
- Curb side testing for COVID-19 including no symptoms if took part in a protest available

The Badger Bounced Back in a big way on May 13!



Indicator	Metric	Status
Symptoms	Downward trajectory of influenza-like illnesses (ILI) reported within a 14-day period.	
Symptoms	Downward trajectory of COVID-like syndromic cases reported within a 14-day period.	
Cases	Downward trajectory of positive tests as a percent of total tests within a 14-day period.	
Hospitals	95% of hospitals affirm that they can treat all patients without crisis standards of care.	
Hospitals	95% of all hospitals affirm that they have arranged for testing for all symptomatic clinical staff treating patients at the hospital per CDC guidelines.	
Health care	Downward trend of COVID-19 cases among health care workers calculated weekly.	

WDH 6/22/2020



Stay at Home to Stay Safe MN

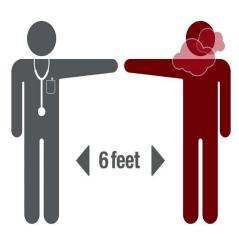


M Safely adjusting the dials - June 10

WORKPLACE SOCIAL SCHOOL SETTINGS SETTINGS SETTINGS Places of Worship Single Shops In-person School Gatherings Curbside Pickup of 10 People Learning Salons, Bars, Restaurants and Delivery or Less Barbershops, Indoor entertainment/ Tattoo Parlors Office and recreation Industrial Gyms/fitness Large Sporting Venues, Critical Services Stay at Home Concerts **Highly Predictable** Less Predictable **Highly Predictable** Less Predictable Distance and Smaller-sized and Smaller-sized Learning and Larger-sized and Larger-sized Settings Settings Settings Settings



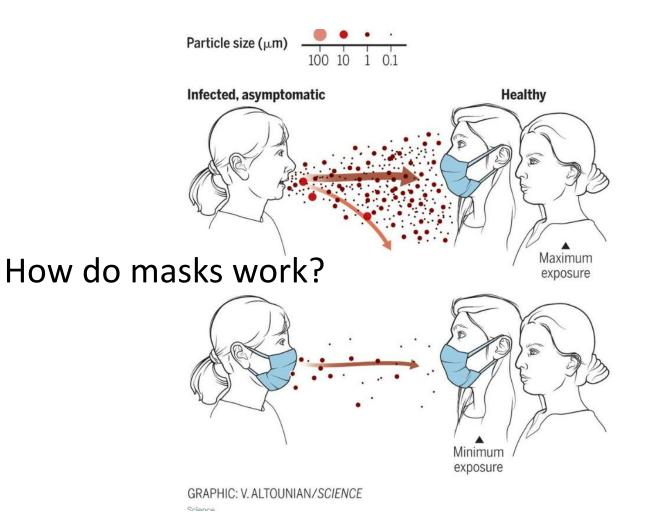








Keep each other Healthy! Is up to us!



Allina Health Bring Back Care Safely

Our Safe Care Commitment







Expanded virtual care

Separation for COVID-19

Patient and visitor screening







Social distancing

Everyone wears a mask

Highest standards of clean



Questions?



