The Voice of Real Estate™ in Abilene

Newsletter for April 2023



Dates to Remember

May 2 Program Luncheon

May 2nd 9:00 am Commercial Committee

New Member Orientation

May 4th and 5th

May 9th at 9:00 am Membership Committee

May 9th WCR Luncheon

May 11th at 8:30 am Budget Committee

May 15th 8:30 am Executive Committee

May 16th Business Luncheon

May 18th 8:30 am Board of Directors

May 25th 1:00 pm Housing Opportunities

May 29th Board office Closed



2023 OFICERS

- Judith Puryear, President
- Gary Bone, President-Elect
- CJ Chaney Membership Vice President
- Maegan Brest, Program Vice President
- Staci Boren, Recording Secretary

2023 DIRECTORS

- Vikki Head, Place 1
 (2022-2024)
- Cristy Vines, Place 2 (2022-2024)
- Tonya Harbin, Place 3 (2022~2024)
- Shay Senter, Place 4 (2023-2025)
- Clay McCullar, Place 5 (2023~2025)
- Chase Elmore, Place 6 (2023~2025)
- Debbie Staggs, Place 7
 (2021-2023)
- Shawna Abernathy, Place 8 (2021-2023)
- Becky Spivey, Place 9
 (2021-2023)
- Jay Sloan, Immediate Past President
 (2022)
- Roberta Borlovan, WCR President (2023)
- Tammy Kister, MLS Chairman (2023-2024)
- Pam Redman TAR Director
- Julie Hagin NTREIS President 2023 Liaison
- Kay Spiva FPC Jodey Arrington Liaison

MEMBERSHIP CHANGES FOR MARCH2023

April 12, 2023

OVERALL

NUMBER OF

MEMBERS AS OF

APRIL 2023

Brokers: 143

REALTORS®: 587

TOTAL R® MEMBERS: 730

AFFILIATES: 104

THANK

YOU

AND

WECOME

TO

AAOR!

NEW REALTORS®

Kathy Williams Berkshire Hathaway/Stovall

Victoria Thibault White Buffalo Property Solutions

Kent Watson KW Synergy

Sarah Wheat KW Synergy

Jack Oduro Moriah Real Estate Co.

Lance Key KW Synergy

NEW BROKERAGE

Remax Fine Properties Nimesh Patel (Secondary)

Moriah Real Estate Co. Wesley Gotcher (Secondary)

NEW BROKER

Wesley Gotcher Moriah Real Estate Co. (Secondary)

Nimesh Patel Re/max Fine Properties (Secondary)

TRANSFERS

Rebecca Kofed Real Broker to KW Synergy

Kaylyn Schmitz Real Broker to KW Synergy

Britney Tucker Dalzell Realtors to Ann Carr Realtors

Mendy Hill House Brokerage to KW Synergy

Natalie Bussell EXP Realty to KW Synergy
Priscilla Jaques EXP Realty to KW Synergy

Nichole Seale Emerald Agency to Peterson Real Estate

Jodi Hankins Fathom Realty to KW Synergy

Connie Rose Re/Max of Abilene to Remax Fine Properties
Rachel Russell Re/Max of Abilene to Remax Fine Properties

New Member Orientation:
May 4th and 5th

8:30am-1pm

MEMBERSHIP CHANGES FOR MARCH2023

OVERALL

NUMBER OF

MEMBERS AS OF

APRIL 2023

Brokers: 143

REALTORS®: 587

TOTAL R® MEMBERS: 730

AFFILIATES: 104

THANK

YOU

AND

WECOME

TO

AAOR!

April 12, 20203

INACTIVE REALTORS®

Savannah Stoker Ekdahl-Nelson

Lyndsey Murillo LFRO

Taryn Mcelreath KW Synergy

New Affiliates

Bryants Plumbing Bryan Garrett

360 Aerial Services Randy Teague

CMG Home Loans Katie Wells

Home Town Lenders Inc. Lee Ann Denis

New Member Orientation:
May 4th and 5th
8:30am-1pm



APRIL BIRTHDAYS

Bill Beam 4~1	Andrea Whitcomb 4~1	Zachary O'Bosky 4~1
Courtney Henry 4~1	Jonathan Camp 4~2	Shawna Abernathy 4-2
Michael Pritchard 4~2	Jan McCaslin 4-2	Mitch Barnett 4-3
Jennie Gerard 4-3	Hayden Griffin 4-3	James Turkett 4-3
Brady Horn 4-5	Thomas Willis 4-5	Anna Hughes 4-6
Renee Coulson 4-6	Randall Whiten 4~6	Tiffany Gilliam 4~6
Harold Elledge 4-7	Kathy Sanders 4-7	Derrick Long 4~7
Beth Worrell 4~7	Donovan Ledder 4-8	Samantha Severa 4~8
Hattie Puckett 4~8	Hope Ocon 4~9	Roberta Borlovan 4~12
Pamela Ward 4~12	Elise Bruntmyer 4~12	Jon Rogers 4-13
Sydney Burton 4~14	Becky Gonzalez 4~14	Stephanie Brockway 4~15
Connie Rose 4~17	Shelly Woods 4~19	Paige Robinson 4~20
Rachel Russell 4-21	Chelsey Armour 4-21	Gina Chaney 4~23
Brian Bedingfield 4-24	Autumn Monk 4~24	Jody Seay 4~25
Susana Hughes 4-25	Colt Massey 4-26	Jennifer Mills 4~26

APRIL BIRTHDAY DRAWING

Winner is: Jonathan Camp

Come by the office to get your gift



APRIL BIRTHDAYS

Rebecca Huff 4-26 Diana Duncan 4-27 Daniel Morales 4-28

Catherine Lechot 4~28 Gayle Baird 4~29 Glenn Barnes 4~29

Robert Johnson 4~29 Michelle Bonds 4~29

APRIL BIRTHDAY DRAWING

Winner is: Jonathan Camp

Come by the office to get your gift

Abilene Housing Report

March 2023



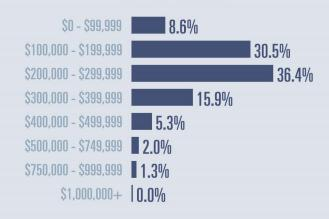
Median price

\$236,000

↑15.1[%]

Compared to March 2022

Price Distribution





Active listings

81%

342 in March 2023





Days on market

Days on market 65
Days to close 35

Total 100

31 days more than March 2022

Months of inventory

155 in March 2023

2.2

Compared to 1.0 in March 2022

About the data used in this report

Data used in this report come from the Texas REALTOR® Data Relevance Project, a partnership among the Texas Association of REALTORS® and local REALTOR® associations throughout the state. Analysis is provided through a research agreement with the Real Estate Center at Texas A&M University.



TEXAS A&M UNIVERSITY
Texas Real Estate Research Center



Taylor County **Housing Report**

March 2023



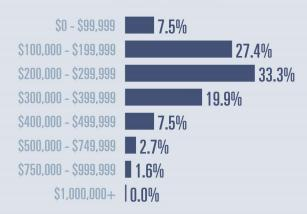
Median price

\$242,700

110.3[%]

Compared to March 2022

Price Distribution

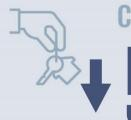




Active listings

82.7%

455 in March 2023



Closed sales

5.5

190 in March 2023



Days on market

Days on market 67
Days to close 34

Total 101

29 days more than March 2022



Months of inventory

2.5

Compared to 1.2 in March 2022

About the data used in this report

About the data used in this report come from the Texas REALTOR® Data Relevance Project, a partnership among the Texas Association of REALTORS® and local REALTOR® associations throughout the state. Analysis is provided through a research agreement with the Real Estate Center at Texas A&M University.







Jones County Housing Report

March 2023



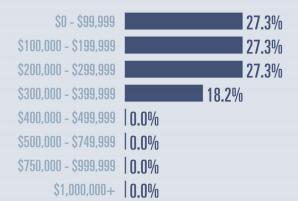
Median price

\$185,000

†29.8%

Compared to March 2022

Price Distribution





48 in March 2023





Days on market

Days on market 104
Days to close 33

Total 137

37 days more than March 2022

Months of inventory

11 in March 2023

3.7

Compared to 2.0 in March 2022

About the data used in this report

About the data used in this report come from the Texas REALTOR® Data Relevance Project, a partnership among the Texas Association of REALTORS® and local REALTOR® associations throughout the state. Analysis is provided through a research agreement with the Real Estate Center at Texas A&M University.







Callahan County **Housing Report**

March 2023



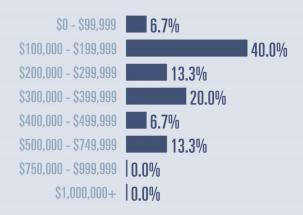
Median price

\$266,500

+31.6[%]

Compared to March 2022

Price Distribution





Active listings

76%

44 in March 2023



Closed sales

25%

15 in March 2023



Days on market

Days on market 52
Days to close 30

Total 82

8 days less than March 2022



Months of inventory

3.4

Compared to 2.0 in March 2022

About the data used in this report

Data used in this report come from the Texas REALTOR® Data Relevance Project, a partnership among the Texas Association of REALTORS® and local REALTOR® associations throughout the state. Analysis is provided through a research agreement with the Real Estate Center at Texas A&M University.







Shackelford County **Housing Report**

March 2023



Median price

\$175,000

+29%

Compared to March 2022

Price Distribution

\$0 - \$99,999	0.0%	
\$100,000 - \$199,999		100.0%
\$200,000 - \$299,999	0.0%	
\$300,000 - \$399,999	0.0%	
\$400,000 - \$499,999	0.0%	
\$500,000 - \$749,999	0.0%	
\$750,000 - \$999,999	0.0%	
\$1,000,000+	0.0%	



Active listings

20%

6 in March 2023



Closed sales

1%

1 in March 2023



Days on market

Days on market 145
Days to close 15

Total 160

122 days more than March 2022



Months of inventory

3.4

Compared to 4.6 in March 2022

About the data used in this report

Data used in this report come from the Texas REALTOR® Data Relevance Project, a partnership among the Texas Association of REALTORS® and local REALTOR® associations throughout the state. Analysis is provided through a research agreement with the Real Estate Center at Texas A&M University.















Texas Realtor 360 March 27-28, 2023



The Hideout Golf Club and Resort

