### The Voice of Real Estate<sup>™</sup> in Abilene Newsletter for OCTOBER 2023



#### Dates to Remember

October 24th Officer/Director Orientation

November 2nd and 3rd New Member Orientation

November 6th at 9:00 Membership Committee

November 7th Program Luncheon

November 9th at 8:30 am Budget Committee

November 12th – 17th NAR Conference

November 20th at 8:30 am Executive Committee

November 21st Business Luncheon

November 22nd at 8:30 am Board of Directors

November 23rd and 24th AAOR Office Closed for Thanksgiving

November 30th at 1:00 pm Housing Opportunities



#### 2023 OFICERS

- Judith Puryear, President
- Gary Bone, President-Elect
- CJ Chaney Membership Vice President
- Maegan Brest, Program Vice President
- Staci Boren, Recording Secretary

#### 2023 DIRECTORS

- Vikki Head, Place 1
   (2022-2024)
- Cristy Vines, Place 2 (2022~2024)
- Tonya Harbin, Place 3 (2022~2024)
- Shay Senter, Place 4 (2023-2025)
- Clay McCullar, Place 5 (2023-2025)
- Chase Elmore, Place 6 (2023-2025)
- Debbie Staggs, Place 7
   (2021-2023)
- Shawna Abernathy, Place 8 (2021-2023)
- Becky Spivey, Place 9
   (2021-2023)
- Jay Sloan, Immediate Past President
   (2022)
- Roberta Borlovan, WCR President (2023)
- Tammy Kister, MLS Chairman (2023-2024)
- Pam Redman TAR Director
- Julie Hagin NTREIS President 2023 Liaison
- Kay Spiva FPC Jodey Arrington Liaison

#### MEMBERSHIP CHANGES FOR OCTOBER 2023

October 1, 2023

**OVERALL** 

NUMBER OF

MEMBERS AS OF

OCTOBER 2023

Brokers: 146

REALTORS®: 640

TOTAL R® MEMBERS: 786

**AFFILIATES: 114** 

**THANK** 

YOU

**AND** 

WELCOME

TO

AAOR!

NEW REALTORS®

Janae Welch Tommy Simons

Kaitlyn Wilson Real Broker

Jace Thornton Thin Line Realty

Jessica Gutierrez Absolute Real Estate Management

Jessica Cantu KW Synergy
Marla Hawkins KW Synergy
Colton Black Atkins Realty

Heather Jones Roberts Fathom Realty

**New Secondary** 

Glenn Thompson (secondary)

Austin All Star Realty

New Brokerage

Atkins Realty Brooke Atkins

**New Broker** 

Brooke Atkins Atkins Realty

**Transfers** 

Rhonda Smith

Real Broker to Berkshire Hathaway/Stovall

Nicole Abert

Re/Max of Abilene to KW Synergy

Kayce Chambers

Ann Carr Realty to EXP Realty

Bonnie Phillips

Real Broker to Berkshire Hathaway/Stovall

**Inactive Realtors** 

Victoria Thibault White Buffalo

Paula Jones Re/Max of Abilene
Ashton Hines Vantage Properties
Rachel Loafman (Secondary) Van Pelt Real Estate
Apryll Van Pelt (Secondary) Van Pelt Real Estate

**New Member Orientation:** 

**November 2nd and 3rd** 

8:30am-2:00pm



### **NOVEMBER BIRTHDAYS**

AJ Gretillat 11-1	Meredith McCullar 11-1	Beverly Carlson 11-2
Melissa Sisco 11-3	Kandi Wood 11-5	Cynthia Defoore 11~5
Karen Lenz 11-5	John Beam 11~6	Michael Hines 11-7
Trey Snodgrass 11-8	Kathryn Selhorst 11~9	Thomas Bryan 11-10
Lauren Bagley 11-10	Jenny Aldridge 11~12	Delbert Allred 11-12
Remy Locascio 11-14	Diana Beeson 11-15	Kris Kowatch 11-16
Rhonda Young 11-16	Ken Dozier 11-17	Robbyn Reid 11-17
Thomas Hughes 11-19	Giada Franceschi 11-21	Kimberly del Castillo 11-21
Patty Knight 11-22	Kristi Andrew 11-22	Matthew Price 11-22
Rhonda Lisle 11-23	Renae Sanders 11-23	Clint Bumguardner 11-24
Colton Campbell 11-24	Sandra Bayne 11-24	Kimberly Greenfield 11-24
Cherly Davis 11-24	Shannon Calkins 11-25	Joe Ortiz 11~25
Daleca Moore 11-26	Connie Watkins 11-28	Debbie Frakes 11-30
Jodi Hankins 11-30	Sarah Hunter 11~30	

### NOVEMBER BIRTHDAY DRAWING

Winner is: Jenny Aldridge
Come by the office to get your gift

# **Ahilene Housing Report**

### September 2023



Median price \$240,000

Compared to September 2022

### **Price Distribution**





Active listings

446 in September 2023



ппп

Closed sales

120 in September 2023



### Days on market

Days on market 38 Days to close 34

Total

11 days more than September 2022

Months of inventory 000

Compared to 2.4 in September 2022

About the data used in this report

Data used in this report come from the Texas REALTORGO Data Relevance Project, a partnership among the Texas Association of REALTORS® and local REALTORS® associations throughout the state. Analysis is provided through a research agreement with the Real Estate Center at Texas A&M University.





72



# **Taylor County Housing Report**

### September 2023

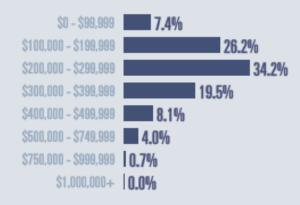


Median price

\$259,900

Compared to September 2022

#### Price Distribution





**Active listings** 

580 in September 2023



Closed sales

153 in September 2023



### Days on market

Days on market Days to close

78 Total

14 days more than September 2022




Months of inventory

Compared to 2.5 in September 2022

About the data used in this report

Data used in this report come from the Texas REALTOROX Data Relevance Project, a partnership among the Texas Association of REALTORS® and local REALTORS® associations throughout the state. Analysis is provided through a research agreement with the Real Estate Center at Texas A&M University.







# **Jones County Housing Report**

### September 2023



Median price

\$199,500

Compared to September 2022

### **Price Distribution**



Active listings

58 in September 2023



17 in September 2023



### Days on market

Days on market 72 Days to close 36

108 Total

22 days more than September 2022



Months of inventory

Compared to 3.9 in September 2022

About the data used in this report
Data used in this report come from the Texas REALTORGO Data Relevance Project, a partnership among the Texas Association of REALTORGO and local REALTORGO associations throughout the state. Analysis is provided through a research agreement with the Real Estate Center at Texas A&M University.







# **Callahan County Housing Report**

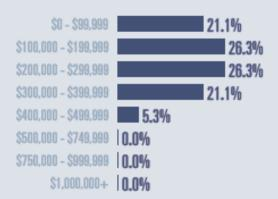
### September 2023



Median price

Compared to September 2022

### **Price Distribution**





**Active listings** 

56 in September 2023



Closed sales

19 in September 2023



### Days on market

Davs on market 30 Days to close 34

Total 64

14 days more than September 2022

888

Months of inventory

Compared to 3.6 in September 2022

About the data used in this report
Data used in this report come from the Texas RCALTOROO Data Relevance Project, a partnership among the Texas Association of REALTOROO and local REALTORO associations throughout the state. Analysis is provided through a research agreement with the Real Estate Center at Texas A&M University.







## Shackelford County **Housing Report**

### September 2023



Median price

Compared to September 2022

### **Price Distribution**

\$0 - \$99,999		33.3%
\$100,000 - \$199,999		33.3%
\$200,000 - \$299,999	0.0%	
\$300,000 - \$399,999		33.3%
\$400,000 - \$499,999	0.0%	
\$500,000 - \$749,999	0.0%	
\$750,000 - \$999,999	0.0%	
\$1,000,000+	0.0%	



**Active listings** 

8 in September 2023



Closed sales

3 in September 2023



Days on market

Days on market 38 Days to close 34

72 Total

40 days more than September 2022

Months of inventory

Compared to 12.0 in September 2022

About the data used in this report

Data used in this report come from the Texas REALTORGO Data Relevance Project, a partnership among the Texas Association of REALTORS® and local REALTORS® associations throughout the state. Analysis is provided through a research agreement with the Real Estate Center at Texas A&M University.





Texas Real Estate Research Center



# APPLY NOW



# ABILENE ASSOCIATION OF REALTORS 2024 AAOR COMMITTEE OPPORTUNITIES INCLUDE

Young Professionals Network
Housing Opportunities
MLS

Farm and Ranch Governmental Affairs Membership Property Management

TREPAC

Diversity

Social and Special events Public Relations

Education

APPLY ONLINE AT ABILENEAOR.COM OR

CALL CATHI OR JENNIFER AT 325-692-9821
DEADLINE TO APPLY:
DECEMBER 1, 2023



# Fiesta

