## 31st Annual Taste of Morgan Hill

Presented by the Morgan Hill Chamber of Commerce Downtown Morgan Hill September 26-27, 2020

## Pre-packaged/Food Sample Booth Vendor Application

Morgan Hill, CA is Silicon Valley's escape. Centrally located between San Francisco and the Monterey Bay, Morgan Hill is one of the most desirable and fastest growing communities in Santa Clara County. People are drawn to the beautiful hillsides surrounding the valley, the peaceful atmosphere and the general quality of life Morgan Hill offers. Morgan Hill's combination of climate, resources, points of interests and ethnic diversity provide a solid economic environment as well as a vital and exciting community in which to live, work and play.

**TASTE INFORMATION:** Located in beautiful, historic, tree-lined downtown Morgan Hill, the Taste of Morgan Hill is held the last weekend in September each year. Attendance estimates are about 50,000 visitors over the two-day event. This is a fun and entertaining family festival with excellent vendors, food and entertainment!

The Taste of Morgan Hill features fine arts & quality crafts, food booths, local wine & beer gardens, entertainment, night concert, custom & classic car show, quilt show, kids zone with rides & games and promotional vendors in the Business Zone. The Taste is held in historic Downtown Morgan Hill on Monterey Rd. Hours are Saturday from 10am – 7pm and Sunday from 10am – 6pm. **This is an outdoor festival and will be held rain or shine!** 

#### APPLICATION PROCEDURE:

- PLEASE NOTE: Due to COVID19 and the chance of cancellation, we recommend you submit
  your application with payment to hold your space (applications will be date stamped and placed
  on a first come, first served basis) but we will NOT be processing any payments until August.
  We will contact you before your payment is processed. Full refunds will be given if The Taste is
  canceled due to COVID19.
- Please fill out the application completely. Read the terms & conditions, sign and mail the original with your booth fees. Make sure you keep a copy for your records
- Completed application must include 1 photo of your items for sale and 1 photo of your booth display. Applications without photos will not be considered. If you would like your photos returned, please include a self addressed stamped envelope, with enough postage to cover the cost to return your photos. Applications and photos can be emailed to lori@morganhill.org.
- Those accepted will receive space assignment and set-up information by the second week of September. All placement decisions are final. NO NEGOTIATIONS!
- Priority on pre-packaged items is given to returning vendors.
- If the organization is Veteran Exempt, please fill out the necessary information included on the Temporary Event Permit from DEH.
- Pre-packaged vendors must abide by the Santa Clara County Health Department regulations. If not, Festival Management or the Department of Health has the right to shut down your booth without refund.
- All applications will be date stamped and selected on a first come, first served basis. Each booth
  must have a prominent signage identifying company name.
- Vendors not accepted will have all materials and fees returned.
- No refunds after September 1st. There is a \$25 fee for returned checks.

#### 31st Annual Taste of Morgan Hill

#### **Prepackaged Food Vendor Application**

#### **HEALTH PERMIT:**

Please copy the information pages and train all workers on these regulations. Inspectors will be on site both festival days of the festival to insure compliance. All Health Department regulations will be enforced even after the inspectors have left the grounds. Food may not be sold or sampled outside the booth. No refunds will be granted if a food vendor is shut down by the Health Department of Festival or management for non-compliance.

#### **GENERAL INFORMATION:**

The Morgan Hill Chamber of Commerce reserves the right to locate vendor booths according to the needs of the festival.

- Load-in for the event will be between 6am-9:30am Saturday or after 9pm Friday. Please drop your equipment and merchandise off at your booth space and proceed directly to parking and registration, on the corner of First and Monterey. Your space must be completely set up by 9:30am and open for business by 10am. All vehicles must be moved from the event area immediately after unloading. No Exceptions! If your vehicle is left unattended during set-up, you will be towed.
- We have a check- in booth Saturday morning. Vendor check-in is open from 7am-9:30am and all vendors must register by 9:30am. If you are not checked in by 9:30am, you will be a noshow without a refund and the adjoining booths will absorb your space.
- Vendors are provided a 10x10 space only. If you feel you will need more that a 10x10 space, please sign up for 2 booths spaces. You must bring your own display, tables, tables should be covered with a washable surface, chairs etc. to fit into a 10x10 space. Corner booths are very limited and not guaranteed. No generators are permitted.
- All display and merchandise must be placed within your 10x10 space. Items may not extend into the street past your booth. No handling out of items in the walkways and walkways must remain open and clear at all times.
- No booth sharing is allowed
- Electrical service is only available during festival hours and not available in all locations.
- Overnight security will be provided. Each vendor is responsible for securing their own booth.
   The Festival is not responsible for any loss or theft incurred by any vendor.
- Vendors are responsible for removing their own trash from their area each evening and may
  not use trash receptacles used by public for its disposal. Each food booth must provide its
  own large garbage cans behind booth. All boxes must be broken down and disposed of in the
  dumpsters off Second Street. Cleanup of your booth area is be done by vendor at the end of
  the festival.
- The Morgan Hill Chamber of Commerce has the right to prohibit and/or evict (without refund or assumption of liability for lost sales or expenses) any presentation or person who is in any manner deemed offensive or unprofessional.
- All vendors agree to participate for the entire event and understand that tear down on Sunday before 6pm is not allowed for any reason.

# Attention: Food Vendors selling food that is prepared in advance – manufactured or processed:

The Santa Clara County DEH requires that all prepackaged foods must submit a valid copy of your CDPH Processed food registration (PFR) or the company's PFR that processes your food (typically called a "co-packer") with your temporary food vendor permit application.

If your food is sold outside of your manufacturing facility and requires a label, you must obtain a PFR before a health permit can be issued by the Santa Clara County DEH to participate in the event.

Additionally, you are not required to have a PFR if your activities only consist of food processing activities including:

Retail food facilities, (e.g., restaurant or grocery store) that sell food directly to consumers and have valid permit issued by a local health department.
 \*\*Keep in mind for this exemption the vendor must have their own local environmental health permit to sell at their retail facility. The exemption does not allow the operator to sell their product outside of their facility.

If the prepackaged vendor uses a co-packer (co-packer has the PFR), then they are not required to have a PFR if they only hold the product for less than 7 days. However, in this example, this county requires one of the following to occur:

- 1. The product must be stored at an approved food facility the permit holder of the approved facility is required to sign their commissary form and indicate they are used for storage prior to the event.
- 2. The product can be shipped directly to the event site if the site is a community center, convention center, school, church or other facility that is under inspection by this department.
- 3. The vendor can pick up their product from the co-packer and deliver straight to the event. If product is picked up prior to the event, they need to disclose that information for review. i.e. vendor and co-packer is in Southern California, picked up the day before and driven to the event site that night; product remains in a locked trailer at the event, etc.

Information on CDPH's PFR program can be found at <a href="https://www.cdph.ca.gov/programs/Pages/FDB%20ProcessedFoods.aspx">https://www.cdph.ca.gov/programs/Pages/FDB%20ProcessedFoods.aspx</a>.

For more information, please call the Santa Clara County DEH at (408) 918-3400 or email Suzanne Lew at <a href="mailto:Suzanne.Lew@cep.sccgov.org">Suzanne.Lew@cep.sccgov.org</a>.

Thank you.

# 2020 Taste of Morgan Hill Presented by the Morgan Hill Chamber of Commerce Downtown Morgan Hill September 26-27, 2020

#### **EARLY BIRD APPLICATION DUE BY AUGUST 15, 2020**

All fees must be submitted with your application. Please read the terms & conditions carefully and sign the acceptance of waiver, before returning your application. Applications won't be accepted unless full payment, pictures and health permit application is returned with this application.

Last Name:	First Name:_		
Company Name:			
Mailing Address:			
City:			
Phone: ( ) Fax	< ( )	Cell (	)
Email:	Website:		· · · · · · · · · · · · · · · · · · ·
Include all items for sale & price (attach a price list if no sale & price)  Returning Vendor: Yes No If so, he			
Pre-packaged/Sample Food			
10x10 Space <b>(\$700 for 10x20</b> )	\$375	10x10 space=	\$
Corner (if available)	\$175.00 add	litional fee	\$
Health Department Fees (\$99 Risk 1 or \$8	38 if sampling/no sale:	s)	\$
Electrical Fees (max. 5 amps.)	\$50		<u>\$</u>
Late processing fee after August 15 <sup>th</sup> -	\$100.00		\$
		TOTAL	\$

#### Mail your application and payment:

Morgan Hill Chamber of Commerce 17485 Monterey Road #105 Morgan Hill CA 95038

Or if paying by credit card, can email to: <a href="lori@morganhill.org">lori@morganhill.org</a>
Phone: 408-779-9444 ext 561

## TASTE OF MORGAN HILL 31st Annual

September 26-27, 2020 Pre-packaged/Food Sample Booth Vendor Application

### PLEASE SIGN AND RETURN WITH APPLICATION

(Make a copy for yourself to remember the rules and regulations you are signing)

#### **HOLD HARMLESS**:

This event is held rain or shine and no space fees or vendor expenses will be refunded should an emergency of any nature arise prior to the opening time or during the event that would prevent or cancel its production. In consideration for being allowed to attend and participate in the 31st Annual Taste of Morgan Hill September 26-27, 2020, vendor agrees to hold harmless the City of Morgan Hill, the Morgan Hill Chamber of Commerce, and their respective elective or appointed boards, officers, agents, and contract employees from any and all claims, liabilities, expenses, or damages of any nature, including reasonable attorney's fees, to the extent such claims, liabilities, expenses, or damages arise out of the participation by the Taste of Morgan Hill, its agents, officers, employees, subcontractors, or independent contractors, at the festival.

In consideration of your acceptance of this entry, I, intending to be legally bound, do hereby for myself and my heirs, executors, and administrators, waive and release any and all rights and claims or damages I may accrue against the persons and organizations affiliated with the Taste of Morgan Hill for any and all injuries that may be suffered by me at or en route to and from the event. At the conclusion of the festival, all vendors are required to be completely torn down by 9:00pm Sunday, September 27, 2020. Anyone who is still on the street after 9:00pm will be invoiced overtime fees of \$50 every 15 minutes thereafter.

We look forward to seeing you at the 31st Annual Taste of Morgan Hill.

I have read and understand the terms and conditions as outlined in the Food Entrants must sign, signifying acceptance of waiver.

Contact Name (please print)_		
Company Name:		
Signature:		
Date:		



# **CREDIT CARD AUTHORIZATION FORM**

Name as is appears on Card:	
Company Name:	-
Card billing address	
City/ST/Zip	
Phone / Email	
Card #	
Exp Date	
CRV (3 digit on back or 4 digit on front for AMEX)	
I authorize the Morgan Hill Chamber of Commerce to run my credit card in \$ for the Taste of Morgan Hill.	the amount of
Signature	

# AFFIDAVIT FOR A VETERAN'S EXEMPTION FOOD BUSINESS ENVIRONMENTAL HEALTH PERMIT FEE

This exemption is in accordance with Section 16102, Business and Professions Code, which allows every Soldier, Sailor or Marine of the United States, who has received an honorable discharge or a release from active duty under honorable conditions from such service, to hawk, peddle, and vend any goods, wares or merchandise owned by that honorably discharged veteran, (except spirituous, malt, vinous or other intoxicating liquor), without payment of any license, tax, or fee whatsoever, whether municipal, county or state.

This affidavit, together with listed documentation, is to be filed with the Department of Environmental Health in conjunction with the application for an Environmental Health Permit to Operate a food business.

BUSINESS NAME:		
BUSINESS LOCATIO VEHICLE DESCRIPTI		
MAILING ADDRESS:		
PHONE NUMBER:		
BUSINESS OWNER (	Veteran):	
OWNER ADDRESS:_		PHONE:
BUSINESS DESCRIP	TION: Describe the kinds of fo	ood sold and the type of facility they are sold from:
		scribe the ownership of the products and how paid; franchises, on
SOURCE OF FOOD S	SUPPLIES: (Name and location	n of suppliers)
PROOF OF OWNERS	HIP OF BUSINESS: Must be s	sole proprietorship—not a corporation. (Submit a copy of any two items)
☐ Business Lease		☐ Board of Equalization
VERIFICATION OF O	WNER/VETERAN IDENTITY:	
Drivers Lic #	State Class	Expiration Date// Birthdate// Other
VETERAN'S SERVIC	E: USA USN U	JSMC USAF USCG USPHS
SERVICE DOCUMEN Armed Services	TATION: Attach a copy of Hon	orable Discharge or other evidence of honorable release from the US
	n NOT eligible for consideraticating liquor.   Initial	tion for veterans exemption if I engage in the sale of spirituous, malt,
	f my own knowledge, except a s, I believe them to be true.	s to the matters which are herein stated on my own information and belief,
I declare and certify ur	nder penalty of perjury, by the l	aw of the state of California, that the foregoing is true and correct.
Date:		Signature of Honorably Discharged Veteran
☐ APPROVED	☐ DISAPPROVED	SPECIALIST
Reason for denial (if a		5. Editelo1
	pp	



## Application for a Temporary Food Facility (TFF) Permit at a Temporary Event

Complete BOTH sides of this form. RETURN TO THE EVENT COORDINATOR with applicable fees and documentation. Applications, fees must be submitted to this department by the Event Coordinator at least 2 weeks before the event.

Incomplete or late applications may not be approved or the menu may be restricted.

Once the application is approved, NO changes may be made without approval of this Department.

Unauthorized changes may result in permit suspension.

For applications and TFF requirements, go to www.ehinfo.org > Programs & Services > Consumer Protection Division > Temporary Events.

BUSINESS INFORMATION		EVENT INFORMATION							
Business or Organization Name / DBA		Event Name							
Owner Name or Care Of Name		Event Location							
Owner Address		Event Address							
City and Zip Code		City and Zip Code							
Owner Business or Home Phone		Food Service Food Service Time(s)							
Owner Cell Phone		Food Service Date(s)	Food Service Time(s)						
E-mail Address		Food Service	Food Service						
Event Coordinator Name and Phone		Date(s) Food Service	Time(s) Food Service						
		Date(s)	Time(s)						
TEMPORARY FOOD FACILITY (1	IFF) INFORMATION	PERMIT TYPES (must check one, a	is applies)						
Facility Type:  Food Booth  If your food booth will be larger than  Beverage Booth(s)  Total Number of Beverage Booths:		<ul> <li>☐ TE06 - RC1 Low-risk food</li> <li>☐ TE07 - RC2 Moderate-risk food, prepared for same-day service (1-12 days)</li> <li>☐ TE08 - RC2 Moderate-risk food, prepared for same-day service (13+ days)</li> <li>☐ TE09 - RC3 High-risk food, prepared in advance, cooked, cooled, and/or reheated (1-12 days)</li> </ul>							
☐ Food Cart		☐ TE10 - RC3 High-risk food, prepared in advance, cooked, cooled, and/or reheated (13+ days) ☐ TE14 - NO FOOD/BEVERAGE SALES – SAMPLING ONLY							
☐ Food Vehicle (Applies to vehicles not pe☐ Truck ☐ Trailer☐ Indoor Event	rmitted by County of Santa Clara DEH)	☐ TE01 - Annual Temporary Event Permit Holder (Santa Clara County)  Permit Number (PT#):							
and beverages (including beer/w	ubmit a simple site plan depicting where food rine) will be distributed.	☐ Veteran (submit the Affidavit for a Veteran's Exemption form with required documentation, along with a copy of your honorable discharge form <u>without</u> your social security information)							
Food Preparation Start Time: (Before Food Service Time)  BOOTH CONSTRUCTION INFORMATION									
Name of Temporary Food Facility: (Booth name to show on permit)	Overhead Covering:								
Person in Charge Day of Event:  Floor: Asphalt Concrete Wood Tarp Other:  (Grass or Dirt surfaces must be covered with approved tarps or plywood)									
erson in Charge's Cell Phone:  Walls: Screens Canvas Wood Other:  (Enclosed food booth required if unpackaged foods are handled)									
The undersigned hereby applies for a Permit to Operate and agrees to operate in accordance with all applicable state and local regulations laws, and such inspection procedures necessary to ensure compliance. Additionally, the undersigned is aware that non-compliance may result in closure of the temporary food facility. Any inspection time more than twenty minutes may be assessed, in 15 minute increments, at the current hourly rate approved by the Board of Supervisors, until the necessary changes or corrections are made. Re-inspections may be subject to additional fees.									
I have read and understand the Re	I have read and understand the Requirements for Temporary Food Facilities in the County of Santa Clara and hereby agree to adhere to ther								
The undersigned certifies, under penalty of perjury, that to the best of his/her knowledge and belief, the statements made herein are comcorrect and true. NOTE: Any information contained in this application is a matter of public record and is available to the public under California Public Records Act.									
Applicant Signature	Print Na	Name Date							
	***** OFFICE	USE ONLY ****							
OW#:	FA#:	PR#:	BO#:						
☐PFR (Processed Food Registration)	□CFO	Certified Producers Certificate	☐ Other						



#### ATTACH ADDITIONAL SHEETS IF NECESSARY.

County of Santa Clara Department of Environmental Health 1555 Berger Drive, Suite 300, San Jose, CA 95112-2716 Phone 408-918-3400 • Fax 408-258-5891 • www.EHinfo.org

**FOOD INFORMATION:** A complete listing of <u>ALL</u> food/beverage products served, sold, sampled, or given away from your facility must be detailed below.

Business Name: Temporary Event Name:														
Item will be served									1					
Menu Item(s)  Include all food, beverages, condiments and all	* (1) Prepared in Advance	Prepared ONLY at event	• (2) Pre-packaged		vent	Room Temperature	Cook to Order	* (3) Serve samples		Cut / assemble / portion	Cook / bake / grill oit	Metho BBO / Deep fry	Reheat Spo	AT the Event:  List food equipment to be used at the event (e.g., cold-holding and hot-holding devices, rapid reheating methods, cooking equipment, sneeze guard protection) AND any additional preparation methods.  - If any potentially hazardous foods will be held at room temperature, you must submit a written
extra ingredients served with each item.	*(1)		* (2)	Hot	Cold	Roc	Coc	* (3)	Thaw	Cut	Coc		Reh	procedure for approval.
Example: Hamburger Example: Cookies	X	Х		Χ	<u> </u>	X	<u> </u>	$\vdash$	Χ	<u> </u>		Χ	<del>                                     </del>	BBQ to cook, chafing dish to hot-hold Food storage containers
Ехапріє. Оболієв	^					^		$\vdash$						Food storage containers
			<u>                                     </u>	<u> </u>				<u> </u>	igdash	_				
								<del> </del>	$\vdash$					
									$\vdash$					
* (1) ADVANCE PREPARATION activities	at a	pprov	ved k	citch	en		o adv	/ance	e prep	aratio	on			
If you do not have a permitted facility, you must obtain permission to use a kitchen or commissary facility which has been approved in advance by the local dept. of environmental health or obtain prepared foods from an approved source. Pre-event food preparation inspections may be required. Have copies of food invoices/receipts at your booth, available for review upon request, as any unapproved foods found will be removed from public distribution.  Commercial Kitchen or Commissary Name  Address and City  The Applicant submitting this application has permission to use this facility for the specified date(s) and time(s). If this permission is rescinded, I will immediately														
Phone # Date(s)/Tim	Phone # Date(s)/Time(s) Print name of Permit Holder or										partment or Environmental nearth (400-710-3400).			
of Pre-Event use Authorized Kitchen Representative  Valid Health Permit in Santa Clara County (SCC). Enter facility #: FA Facility is permitted outside SCC (ATTACH A COPY OF VALID HEALTH PERMIT).									Date					
(a) Describe food items and how they will	be p	repar	ed.				<u>-</u>	<u>-</u>		<u>=</u>	<u>=</u>	<u>-</u>	<u>=</u>	
(b) Describe cooling procedure for potentially hazardous foods (PHF). (Include how temperatures will be monitored and verified.)														
<b>★ (2) Will you PRE-PACKAGE food/beverages before the event?</b> □No □Yes - submit a copy of your valid Processed Food Registration.														
If you pre-package any foods or beverages, a Processed Food Registration is required. Visit the state's website for more info: <a href="https://www.cdph.ca.gov">www.cdph.ca.gov</a> .														
<b>★ (3) SAMPLING Procedures</b> : Samples prepared in advance? □Yes □No Samples pre-portioned and pre-packaged in advance? □Yes □No														
Include how and where samples will be prepared and how they will be served.														



# REQUIREMENTS FOR TEMPORARY FOOD FACILITIES (TFF) AT TEMPORARY EVENTS AND CERTIFIED FARMERS' MARKETS

Temporary Food Facilities (TFF) or food booths are food operations that operate at approved public events. A health permit is required to operate a TFF whenever food or beverage (unpackaged or prepackaged) is sampled, sold, prepared, or given away to the public.

- ✓ Temporary Events include festivals, fairs, entertainment events, cook-offs, etc.
- ✓ Certified Farmers' Markets may have food booths operating adjacent to their certified producers section. Markets may operate year-round or seasonally.

#### PERMIT REQUIREMENTS

All permit applications, applicable documents and fees must be submitted BY the Event Coordinator/Market Manager to DEH at least 2 weeks before the Temporary Event's start date or the vendor's Certified Farmers' Market operation start date.

- Each TFF operator must apply for a permit to operate.
  - ✓ TFFs that pre-package foods must have a valid Processed Food Registration from the California Department of Public Health. Visit their website for more information: http://www.cdph.ca.gov/programs/Pages/FDB.aspx
- Once the TFF permit application is approved, NO changes may be made without approval of the Department.
  - ✓ The Department of Environmental Health (DEH) conducts risk-based inspections to ensure a safe food operation.
  - ✓ Unauthorized changes to the menu or non-compliance may result in closure of food facility until deficiencies are corrected.
  - ✓ Re-inspections or routine inspections longer than 20 minutes may be assessed additional fees, in 15-minute increments, at the current rate approved by the Board of Supervisors. As of 7/1/15, the rate is \$219.00 per hour.
- At events with two or more TFFs, a person or organization must be responsible for shared facilities (e.g., restrooms, general premises maintenance, waste disposal) and must apply for an event coordinator permit.

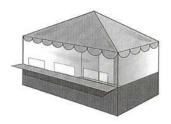
#### **FOOD BOOTH CONSTRUCTION**

ALL food and beverage booths must be constructed with a floor, ceiling and four sides as follows:

- Floor surfaces must be smooth and cleanable.
  - ✓ Smooth pavement, concrete, asphalt and plywood are approved.
  - ✓ Grass or dirt floors must be covered with approved tarps or plywood.
- Ceiling/overhead covering may be canvas, wood, etc.
  - Walls must completely enclose the booth on all four sides with no gaps.
    - ✓ Wood, canvas, plastic, 16-mesh fly screening or similar material is approved.
      - Check with local fire department for cooking booth material requirements.
    - ✓ Pass-thru window openings
      - Must not exceed 216 square inches (approximately 1 foot by 1.5 feet) and have tight-fitting closures (e.g., Velcro).
      - Shall be spaced a minimum of 18 inches apart.
    - ✓ Exception: Operations do not need booth sidewalls IF either of the following apply:
      - Only PREPACKAGED food or beverages are handled. All food and beverages must be sold or served in original unopened packaging.
      - Unpackaged, pre-portioned foods are stored in food compartments of solid construction with tight-fitting lids or access doors. No food handling, such as slicing or scooping, may be conducted.
- Booth must be large enough to accommodate all food preparation, handling, and storage needs.
- A clearly visible sign must be posted listing the booth name, city, state, zip code, and name of permittee.
  - ✓ The booth name must be at least 3 inches high, with strokes at least 3/8 inches wide.
  - ✓ The city, state, zip code, and name of permittee must use lettering at least 1 inch in height.
  - ✓ Non-profit charitable booths are not required to provide this signage.



- 1. Poor employee health and hygiene
- 2. Improper hot/cold holding temperatures of potentially hazardous foods
- 3. Improper cooking temperatures of food
- 4. Dirty and/or contaminated utensils and equipment
- 5. Food from unsafe sources



#### **HANDWASHING**

- Operations that handle unpackaged or open foods or beverages must provide handwashing facilities in an easily accessible location INSIDE the food booth.
- Handwash facility must be set up and operational prior to beginning food handling operations. It must be checked frequently and refilled as necessary.
- All food handlers must wash hands with soap and warm water frequently to prevent the contamination of food. This includes, but is not limited to, washing hands before handling food or food-contact utensils, after handling raw animal products, after handing money, after touching your face or hair, and after visiting the restroom.
- Handwashing stations shall consist of:
  - ✓ an insulated container 2 gallons or more with a spigot that can lock in the open position for hands-free washing,
  - ✓ warm potable water,
  - √ liquid hand soap in a pump dispenser,
  - ✓ paper towels, and
  - ✓ a catch bucket or tub for wastewater.
- Glove use is not a substitute for handwashing. Hands must be washed prior to donning gloves. If used, gloves must be food-grade and single-use.
- Hand sanitizer is not a substitute for handwashing. If used, sanitizer must be food-grade and only used after properly washing hands with soap and warm water. Sanitizers must be used according to manufacturer's directions.

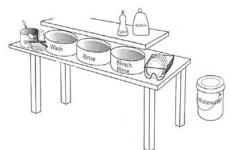


#### **UTENSIL WASHING AND SANITIZING**

- Facilities that handle unpackaged or open foods or beverages must provide utensil washing and sanitizing stations INSIDE the temporary facility.
- Utensils include tongs, scoops, knives, pots, cutting boards, thermometers, etc.
- Utensil washing stations include three containers filled with potable water. Each container must be large enough to accommodate the largest utensil to be washed.
  - ✓ Container # 1 WASH with soapy water (use dish soap).
  - ✓ Container # 2 RINSE with clean and clear water.
  - ✓ Container # 3 SANITIZE with sanitizing solution. Adequate space to AIR DRY all utensils.
- Sanitizing solution may consist of 1 tablespoon unscented household bleach in 2 gallons of water to produce a concentration of 100ppm chlorine. Other approved sanitizers (such as quaternary ammonia or iodine) may be used.
  - ✓ Maintain appropriate sanitizer test strips to monitor sanitizer concentration levels. Replace water and add sanitizer whenever necessary.
- Utensils used for PHFs must be cleaned and sanitized at least once every 4 hours.
- Additionally, multi-use cloths must be stored in a solution of sanitizer when not in active use. Sanitizer solution may be
  prepared as above, but the utensil wash sanitizer container may not be used to store wiping cloths.
- Ensure utensils and food contact surfaces are thoroughly washed and sanitized after handling raw animal products.

#### FOOD PREPARATION AND HANDLING

- All food must be from an approved source.
  - ✓ Food or beverages stored or prepared in a private home may NOT be offered for sale, sold, or given away.
    - Exception: Foods prepared by a Cottage Food Operator with a valid Cottage Food permit or registration.
  - ✓ If you will store or prepare foods prior to attending the event/market, you must operate from an approved kitchen.
  - ✓ Maintain copies of invoices/receipts for food, available for review by a DEH Specialist.
- All equipment and utensils must be approved by the Department.
  - ✓ Surfaces that come in contact with food must be smooth, easily cleanable, and non-absorbent (e.g., counters, cutting boards, utensils, equipment).
  - ✓ Do NOT use galvanized or enamel-coated cookware or utensils.
  - ✓ ALL utensils and cooking equipment must be inside the food booth unless otherwise required by the local fire department (see below).
- Food storage and display:
  - ✓ All food (including ice) and food containers must be stored inside the food booth and off the ground on shelving or pallets.
    - Exception: Supplies and non-potentially hazardous foods in unopened original commercial manufacturer's packaging may be stored outside the enclosed food booth.
  - Store raw meats and poultry below and separate from ready-to-eat foods.
    - Example: store raw chicken in an ice chest and store lettuce in a different ice chest.



#### FOOD PREPARATION AND HANDLING (CONTINUED):

✓ Do not store food or food-contact utensils below or directly adjacent to handwash and utensil wash stations.



- ✓ NO open or unpackaged food may be stored or displayed at service counters.
- ✓ Clearly identify "Display Only" products.
- ✓ Self-service condiments must be in single-service packets, pump-type containers, or squeeze containers.
- ✓ Beverage ice must be kept separate from ice used for cold-holding foods. Remember, ice is food.
- Minimize bare hand contact with food. Use appropriate utensils such as tongs, food tissue, or disposable gloves whenever practical.



#### FOOD TEMPERATURES

- Potentially hazardous foods (PHF) must be cooked and held at proper temperatures.
  - ✓ Examples of PHFs include meats, poultry, seafood, cooked rice, cooked beans, cooked vegetables, many cheeses, cut melon, cut tomatoes, tofu, sprouts, etc.
- An accurate probe-type metal thermometer (±2° F) must be used if PHFs are served. Clean and sanitize thermometer before and after each use.
- All PHFs must be maintained at required temperatures. Maintain temperature logs.



Food must be thoroughly cooked to required minimum internal temperatures.

- √ 165°F Poultry, stuffed meats, and other stuffed foods
- √ 157°F Ground beef (hamburger)
- √ 145°F Fish, eggs, and pork

#### **RE-HEATING** requirements:

√ 165°F Rapidly re-heat potentially hazardous foods before placing in a warming unit.

#### **HOLDING** requirements:

- ✓ Cold PHFs or beverages must be maintained at or below 45°F.
  - Foods may be maintained at 45°F or below for up to 12 hours in a 24-hour period. At the end of the operating day, the food must be destroyed in an approved manner.
  - Foods maintained at 41°F or below at ALL times may be used the following day.
- ✓ Hot PHFs (including cooked vegetables) must be maintained at or above 135°F.

  At the end of the operating day, hot foods must be destroyed in an approved manner.
- Adequate hot holding devices are required to actively maintain hot food temperatures.
- Adequate supply of ice or refrigeration equipment is required to actively maintain cold food temperatures.
  - ✓ For food containers stored on ice, ensure ice is packed around the bottom and up all sides of the container. Suggest storing PHFs in small, shallow containers.

**PLEASE NOTE...** Food handled improperly or held at unsafe temperatures may be condemned or destroyed by the Department.

#### **EMPLOYEE HEALTH AND HABITS**

- Personal items (jacket, purse, keys, cell phone, etc.) stored separate from food operation items.
- Employees must maintain good hygiene, including clean fingernails.
- No open cuts, sores. Must apply bandage to wound and be self-contained.
   If wound is located on hands, must also wear food-grade gloves.
- Long hair must be restrained.
- Wear clean clothing.
- No smoking allowed in or around food booth.
- No watches, rings (except a plain solid band), nail polish or artificial nails. If wearing watches, rings, nail polish, or artificial nails, food-grade gloves must also be worn.
- Beverages may be consumed IF from a closed container with a straw.
- Employees experiencing sneezing, coughing, runny nose, vomiting or lower gastrointestinal symptoms (such a diarrhea) shall not work within the food booth.
- Employees with a communicable disease shall be excluded from the food booth.
  - For more information, review our "Illness Reporting Requirements for Food Employees & Persons in Charge" document: <a href="https://www.sccgov.org/sites/cpd/programs/fsp/Documents/FP\_Illness\_Reporting.pdf">https://www.sccgov.org/sites/cpd/programs/fsp/Documents/FP\_Illness\_Reporting.pdf</a>



















#### **OPEN-AIR BARBECUE AND DEEP FAT FRYING**

- Barbecuing and deep-fat frying may be allowed OUTSIDE an enclosed food booth due to local Fire Code regulations. (Other cooking equipment may be located outside the food booth only IF the local Fire Department requires.)
  - Only cooking on the barbeque or fryer may be conducted outside.
  - ✓ All food must be stored and any preparation activities conducted INSIDE an enclosed food booth.
  - ✓ Immediately after cooking, all food must be moved INSIDE a fully-enclosed food booth for further preparation, hot holding, or service.
  - NO food storage, preparation, assembly, or hot-holding may be conducted outside the food booth.
- Perimeter fencing or barriers must be provided around open-air barbecue or deep fat frying areas to prevent contamination of food and injury to the public.
- Contact the local Fire Department regarding fire regulations and any necessary permits.

#### WASTE DISPOSAL

- Wastewater
  - ✓ A leak-proof container for liquid waste must be provided INSIDE each food booth.
  - ✓ All liquid waste must then be disposed of into approved containers (e.g., graywater bins) or to an approved sanitary sewer.
  - ✓ Wastewater may NOT be disposed to vegetation, dirt, streets, or storm drains.
- Trash
  - ✓ A solid container for food waste, garbage, and refuse must be provided INSIDE each food booth. All food waste and garbage must be stored in leak-proof containers and disposed of into approved dumpsters or garbage cans.



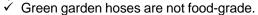
- Grease
  - Cooking or deep fat fryer grease must be disposed of in a safe and sanitary manner such as a tallow container.
- Spent charcoal and briquettes must be disposed of in a safe and sanitary manner.

#### **TOILET FACILITIES**

- Approved toilet facilities (one per 15 food employees) must be provided within 200 feet of each TFF.
- When portable toilets are used, they must be provided with an adequate number of handwashing stations equipped with adequate supplies of water and liquid soap and paper towel in mounted dispensers.

#### ADDITIONAL REQUIREMENTS

- A designated person in charge must be present at all times.
- Post the Environmental Health Permit in public view in your TFF.
- An adequate supply of potable water must be provided from an approved source. Any connections and hoses utilized must be food grade.



- ✓ In some cases, a backflow prevention device may be required on the faucet/hose bib.
- Maintain all equipment (food containers, handwash station, utensil wash station, ice chests, etc.) in good condition and kept clean of food debris and residue build-up.
- Live animals are NOT allowed within 20 feet of a TFF.
  - ✓ Exceptions: guide dogs, signal dogs, or service dogs.
- Any chemicals and cleaners used must be approved for use in food facilities.
  - Store chemicals and cleaning supplies below and separate from food and food contact utensils.
- Light fixtures over food or food preparation areas must have shatterproof light bulbs or covers.
- During inclement weather, ensure food is protected. Examples include:
  - ✓ Keep food protected and covered when bringing into enclosed food booth from the BBQ/fryer.
  - ✓ Consider non-permeable materials for booth construction.
  - ✓ Do not locate food booth where rain or water run-off may occur.
- Other permits or approvals may be required for your event. Contact the local city, county and/or fire department.

For more information and documents, visit our website at www.ehinfo.org/cpd **Temporary Events:** Programs and Services > Temporary Events Certified Farmers' Markets: Programs and Services > Certified Farmers' Markets

NOTE: There are different TFF permit applications specific to each program.





