NEW 7.7 ACRE RETAIL DEVELOPMENT COMING 2023

NEC Estrella Parkway & Yuma Road, Goodyear, AZ

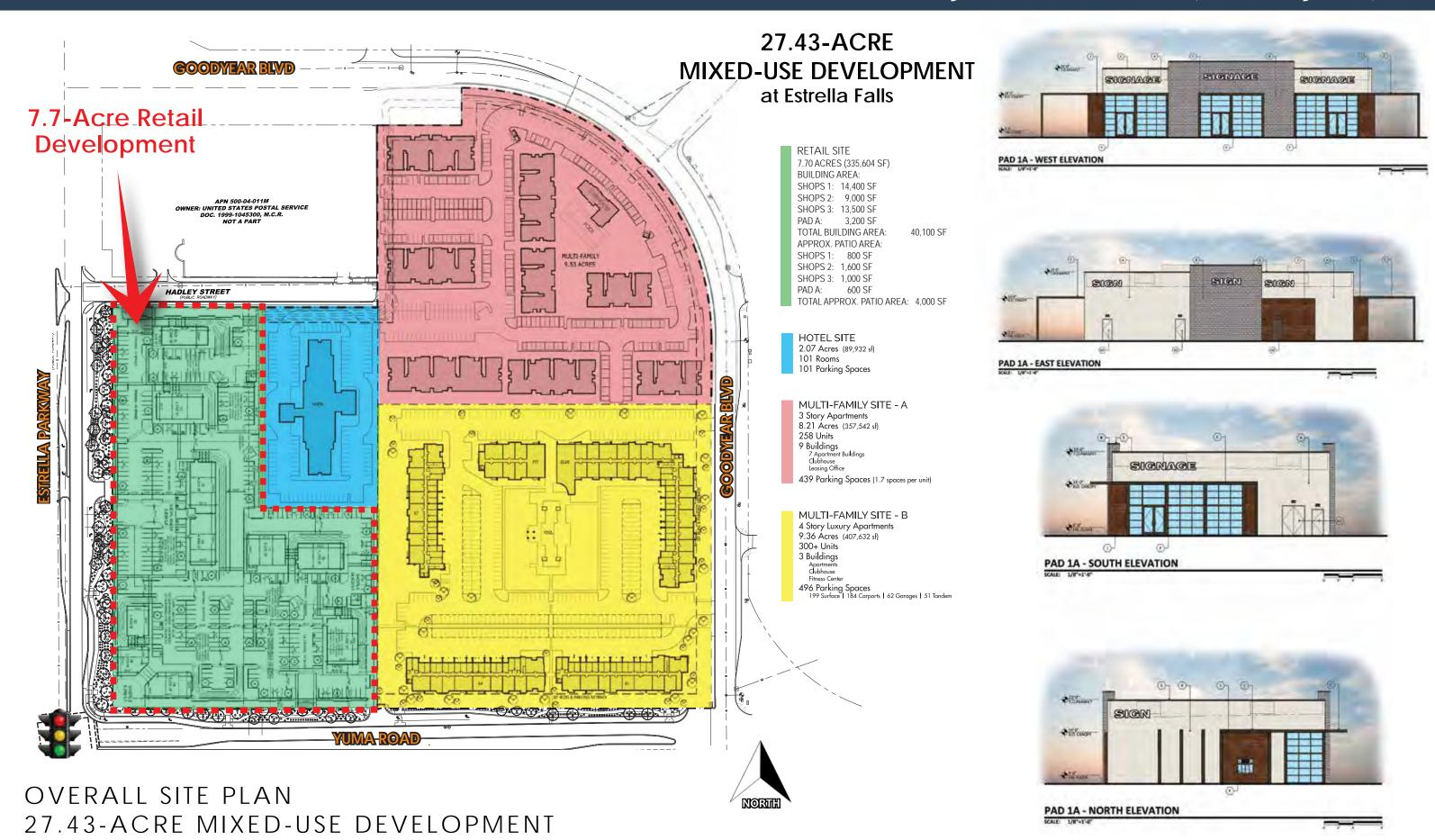
PROPERTY HIGHLIGHTS

- \$150M+ Development comprised of multi-family, a hotel, retail, restaurants and more!
- 27.43-Acre project comprised of 7.7 acres of retail, 2 acres of hospitality, inclusive of a four-story franchise branded extended stay hotel, and approximately 17.6 acres of two-gated multi-family development communities totaling 550 housing units on site.
- Just north of the Goodyear Ballpark home of Spring Training for the Cincinnati Reds and Cleveland Guardians.
- Fulton Homes underway on a residential development at the SEC of the intersection slated for 796 single family homes.
- One mile west of the 2.7 million square foot Airpark Logistics Center.
- Well located less than 2 miles from the interchange I-10 & Loop 303 freeways



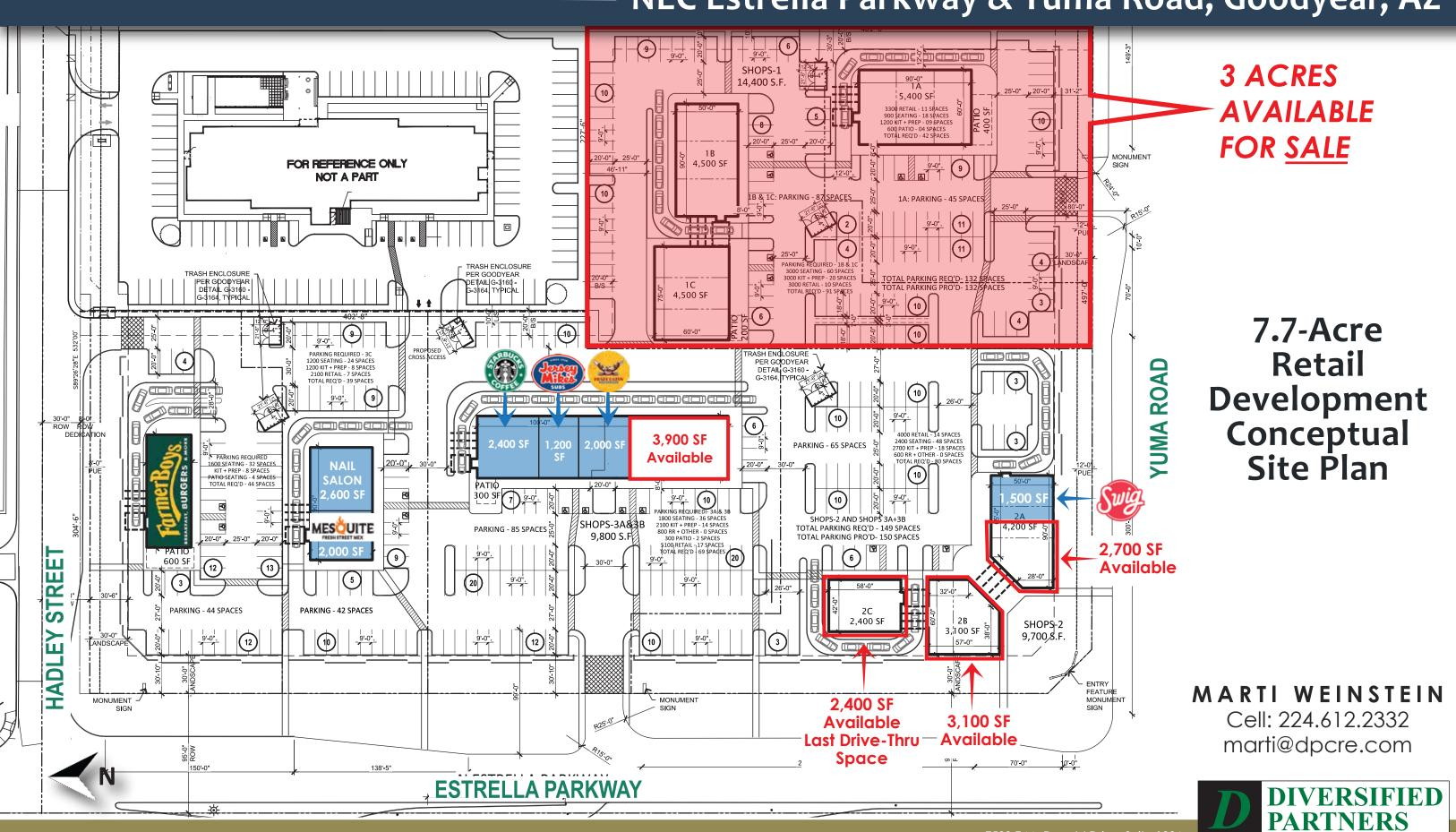
NEW 7.7-ACRE RETAIL DEVELOPMENT COMING 2023

NEC Estrella Parkway & Yuma Road, Goodyear, AZ



NEW 7.7-ACRE RETAIL DEVELOPMENT COMING 2023

NEC Estrella Parkway & Yuma Road, Goodyear, AZ



NEW 7.7-ACRE RETAIL DEVELOPMENT COMING 2023

NEC Estrella Parkway & Yuma Road, Goodyear, AZ



CONCEPTUAL
3 & 4 STORY APARTMENT
DEVELOPMENT
RENDERINGS

3 STORY APARTMENT DEVELOPMENT RENDERING

CONTACT:

MARTI WEINSTEIN

Cell: 224.612.2332 marti@dpcre.com



4 STORY LUXURY APARTMENT DEVELOPMENT RENDERING





FEBRUARY 2023

GOODYEAR BY THE NUMBERS

Total Acres

122,369

Total Square Miles

191.2

Total Population

age 15 and over within 30 minute drive time

1.3 M

Professional Workers

management, business, sales, office

63.6%

Education Attainment

population 25 years and older

38%

Some College or Associate Degree

33.2%

Bachelor Degree or Higher

Days of Sunshine 300+



DEMOGRAPHICS



Population

106,090

Median Age

38.7

Male **46.6**%

Female **53.4**%

†

Total Housing Units

40,916

Median Home Value

\$410,300 Single-Family

7,309

5 year | FY2018-2022 (fiscal year - June thru July)



Median Household Income

\$90,577

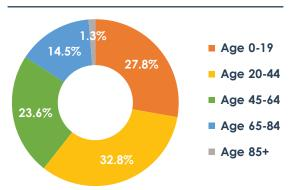
Mean Household Income

\$103,387

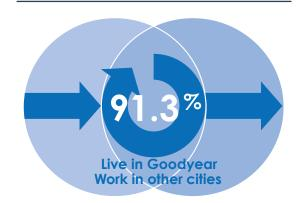
Median Gross Rent

\$1,**543**

POPULATION BY AGE



WORKER COMMUTE FLOWS



TOP EMPLOYERS BY # OF JOBS

Amazon (multiple facilities) UPS Regional Operations Center Macy's - Bloomingdale's Chewy.com Abrazo West Campus Cancer Treatment Centers of America Sub-Zero Cavco Industries McLane Sunwest AerSale REI Huhtamaki	4,165 1,852 1,550 1,547 1,003 768 693 385 375 358 340
Huhtamaki	330

WORKFORCE OCCUPATIONS

Managament Pusiness Caiones Arts	42.19
Management, Business, Science, Arts	,
Service(healthcare, fire/police, personal care, food)	14.6%
Sales, Office	21.5%
Natural Resources, Construction, Maintenance	9.1%
Production, Transport, Material Moving	12.8%

EDUCATION GREATSCHOOLS.ORG

Elementary: 4 elementary & middle school districts 30 public, private & charter schools

High School: 3 high school districts

Higher Ed:

10 public, private & charter schools

Franklin Pierce University - Goodyear, Estrella Mountain Community College, ASU, ASU West, Arizona Christian University, Grand Canyon University, Midwestern University, Ottawa University, Thunderbird School of Global Management, University of Phoenix

RESIDENTIAL growth

SINGLE-FAMILY | PERMITS

Single-family permits have averaged over 1,400 new homes per year to keep up with significant growth in Goodyear.

GOODYEAR TOTAL	# PERMITS	Y/Y CHANGE
2018	1,271	14.5%
2019	1,435	12.9%
2020	1,697	18.3%
2021	1,799	6.0%
2022	902	- 49.9%
5 yr total & avg change	7,104	0.4%

MULTI-FAMILY | NEW UNITS

Multi-family units include certificate of occupancy and final inspections for townhouse units, manufactured homes, apartment building units, and detached luxury rental units.

GOODYEAR TOTAL	# UNITS	Y/Y CHANGE
2018	456	551.4%
2019	190	- 58.3%
2020	1,016	434.7%
2021	817	-19.6%
2022	799	-2.2%
5 yr total & avg change	3,348	181.2%

2022 GOODYEAR, AZ DEVELOPMENTS

jobs created

capital investment

\$481.1



NEW 7.7-ACRE RETAIL DEVELOPMENT COMING 2023 | NEC ESTRELLA PKWY & YUMA RD, GOODYEAR, AZ

DEMOGRAPHICS 2023

ESTIMATED POPULATION

10,119 62,603 142,565 3 MI 5 MI

ESTIMATED POPULATION (2028)

10,794 68,533 156,566 3 MI

AVERAGE HH INCOME

\$131,667 \$112,751 \$116,234 3 MI 5 MI

AVERAGE HH INCOME (2028)

\$124,458 \$102,691 \$105,417 3 MI 5 MI

MEDIAN AGE

31.6 33.0 34.6

TRAFFIC COUNTS 2023

ESTRELLA PKWY YUMA RD I-10

11,580 VPD 150,140 VPD

22,182 VPD

