COMING SOON! SHAKE High Tide STILLERY GS 303 10 **GOODYEAR CIVIC SQUARE** MCDOWELL RD AND 150TH DR | GOODYEAR, AZ The yara 1,330 SF VAILABLE **COPPER & SAGE** GASTROPUB M MIVU NAILS & SP/ AND LIBRARY (125,000 SF) CLASS A OFFICE (104,000 SF) Crapita S 4 High Tide AVAILABLE FUTURE RESTAURANT JOVOF PARKING GARAGE UNDER CONSTRUCTION 525 SPACES

- MIL

CHUCK WELLS 602.405.8920 chuck.wells@kidder.com

480.363.0670 trask.switzenberg@kidder.com

TRASK SWITZENBERG

GLOBE CORPORATION

km Kidder Mathews

MCDOWELL RD AND 150TH DR | GOODYEAR, AZ

The Dining and Entertainment Destination that Defines Goodyear



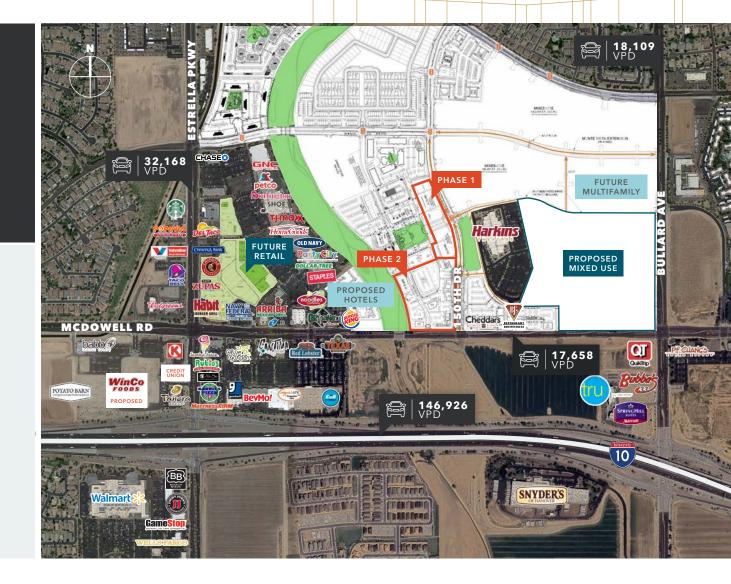


101,914 TOTAL POPULATION

9TH FASTEST GROWING CITY IN NATION (POPULATION OVER 50,000)

S

\$101,884 AVERAGE HH INCOME

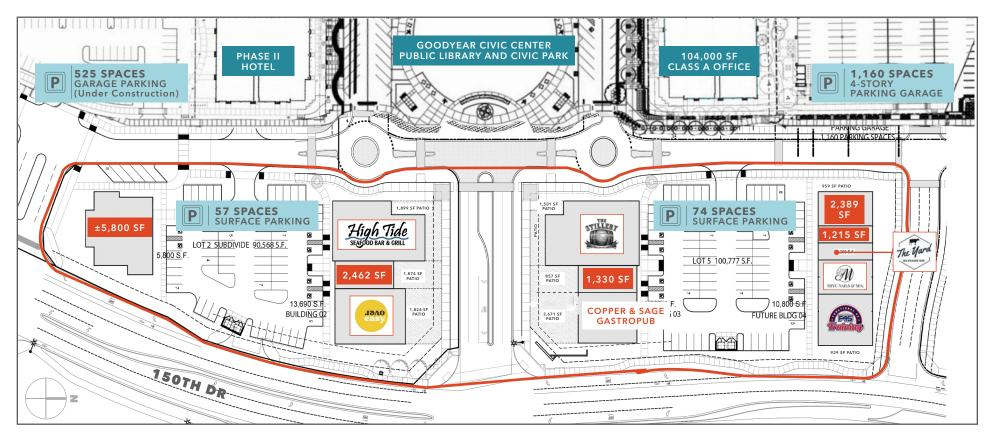




MCDOWELL RD AND 150TH DR | GOODYEAR, AZ

Proposed Site Plan - Phase I - Delivery 1Q '24

43,670 SF | 5:1000 PARKING RATIO PROPOSED AVAILABLE

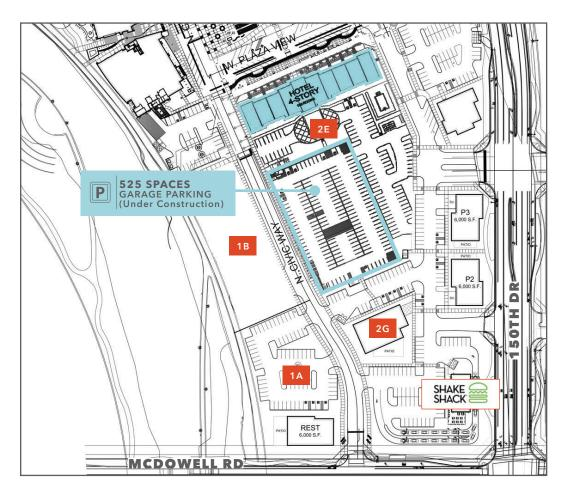


GLOBE CORPORATION Kidder Mathews

MCDOWELL RD AND 150TH DR | GOODYEAR, AZ

Proposed Site Plan - Phase II

AVAILABLE PADS PROPOSED



PAD LEGEND		
	SQFT	ACRES
1A	51,036	1.172
1B	55,111	1.265
2E	56,092	1.288
2G	36,017	0.827



CONCEPTUAL RENDERINGS



For more information contact

CHUCK WELLS 602.405.8920 chuck.wells@kidder.com TRASK SWITZENBERG 480.363.0670 trask.switzenberg@kidder.com

GLOBE CORPORATION



KIDDER.COM

MCDOWELL RD AND 150TH DR | GOODYEAR, AZ



For more information contact

CHUCK WELLS 602.405.8920 chuck.wells@kidder.com TRASK SWITZENBERG 480.363.0670 trask.switzenberg@kidder.com

GLOBE CORPORATION



KIDDER.COM

GSQ – GOODYEAR CIVIC SQUARE MCDOWELL RD AND 150TH DR | GOODYEAR, AZ \$101,884 101,614 3.03 37.8 Goodyear, AZ **Facts & Demographics** POPULATION AVG HH SIZE AVG HH INCOME MEDIAN AGE HOME **2021 CONSUMER EDUCATION EMPLOYMENT OWNERSHIP SPENDING** • Blue Collar 19.5% 28.1% \$218M \$1.25B 22.5% HS GRAD FOOD SOME COLLEGE HOUSING • White Collar 31.1% **68.9**% 63.5% 10.3% 16.9% \$145M \$180M OWNERS RENTERS Services ASSOCIATES BACHELORS TRAVEL ENTERTAINMENT 14.0% \$120M \$51.5M 95.0% 5.0% **RACE &** PERSONAL CARE APPAREL **GENDER & AGE** EMPLOYED UNEMPLOYED **ETHNICITY** \$32M \$65M White 65.2% **89**K 96K FURNITURE VEHICLE Asian 4.2% **INCOME BY HOUSEHOLD** Ś MEN WOMEN Pacific Islander 0.2% • 0-35k 5% 8.0% African-American 35-50k 10% 37.5% Hispanic • 45-54 < 24 50-100k 17% 1.4% Native American 25 - 34• 55-64 100-200k 20%

35-44

65+

DATA SOURCE: ESRI

GLOBE CORPORATION

8%

• 200K+

