

JAKE MCCLAUGHRY

602.368.1088 jmcclaughry@w-retail.com

BRIAN GAUSDEN

602.778.3740 bgausden@w-retail.com

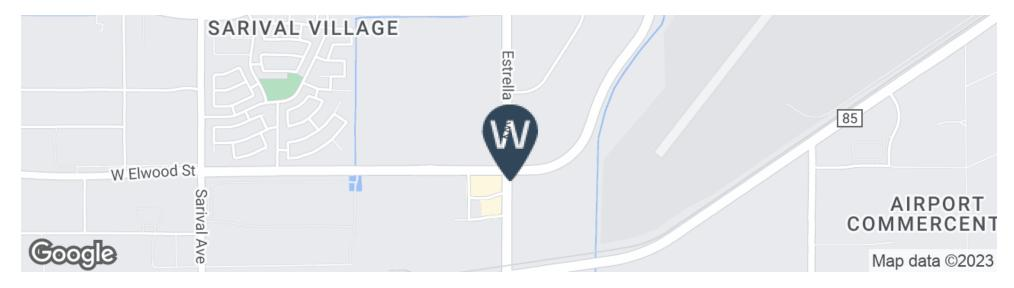
NOAH ANASTASSATOS

602.931.4494 nanastassatos@W-retail.com

WESTERN RETAIL ADVISORS

2555 E Camelback Rd, Suite 200 Phoenix, AZ 85016 602.778.3747 | w-retail.com

NEC Estrella Pkwy & Bullard Ave Goodyear, AZ 85338



PROPERTY DESCRIPTION

New development opportunities at the Goodyear Ballpark baseball fields

Drive Thru, pad, and multi-tenant building shop space available

Delivery is estimated to be Q1 2024

LOCATION DESCRIPTION

Goodyear ballpark is the Spring Training home of the Cleveland Guardians & Cincinnati Reds. The \$109M state of the art training facilities and 10,000 seat stadium helped to attract two of Major League Baseball's most storied franchises to relocate to Arizona from Florida.

The ballpark hosts a number of regional and national baseball tournaments each year, but the facility transforms for all kinds of events including food truck festivals, concerts, movie nights, corporate outings, car shows and the City of Goodyear's annual signature events such as the Star Spangled 4th.



NEC Estrella Pkwy & Bullard Ave Goodyear, AZ 85338



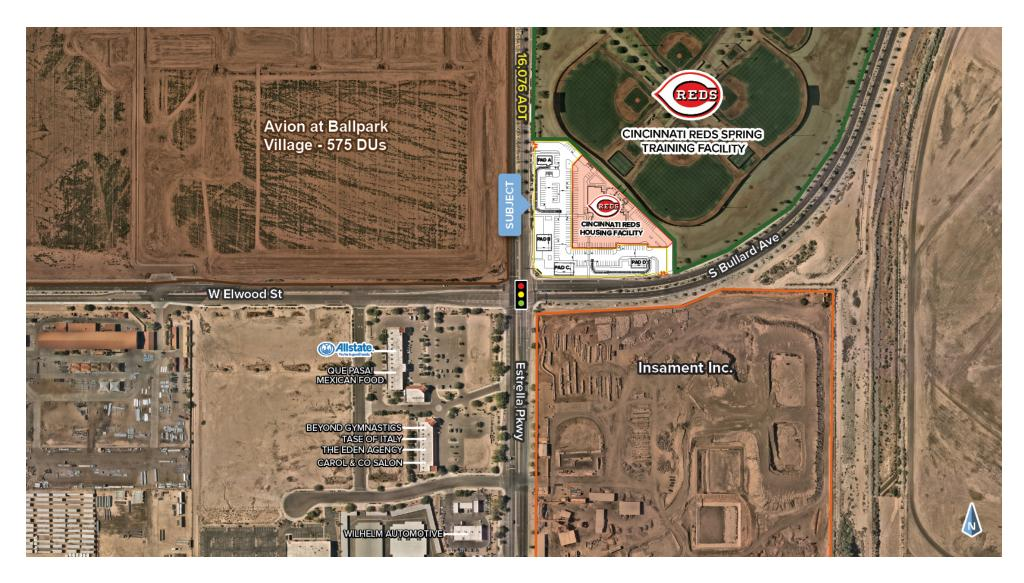


NEC Estrella Pkwy & Bullard Ave Goodyear, AZ 85338



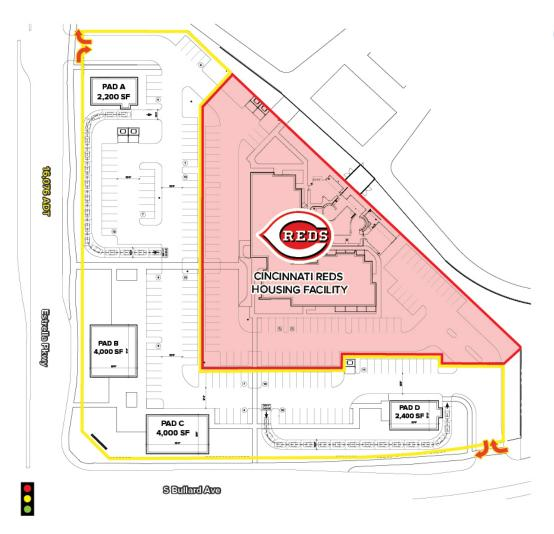


NEC Estrella Pkwy & Bullard Ave Goodyear, AZ 85338





NEC Estrella Pkwy & Bullard Ave Goodyear, AZ 85338



CONCEPTUAL PLAN





NEC Estrella Pkwy & Bullard Ave Goodyear, AZ 85338

POPULATION				HOUSEHOLD INCOME				DAYTIME WORKFORCE			
	1 MILE	3 MILES	5 MILES	0	1 MILE	3 MILES	5 MILES		1 MILE	3 MILES	5 MILES
Area Total	4,220	41,231	114,432	Median	\$81,628	\$79,467	\$81,407	Total Businesses	38	631	2,088
Median Age	32.2	31.7	33.9	Average	\$91,763	\$98,294	104,737	Employees	879	8,206	26,517
								Daytime Population	2,927	32,111	94,860
	EDUCAT	ION		EMPLOYMENT				HOUSEHOLD STATISTICS			
	1 MILE	3 MILES	5 MILES		1 MILE	3 MILES	5 MILES		1 MILE	3 MILES	5 MILES
Percentage with Degrees	35%	36%	36%	White Collar Occupation	62.89%	57.27%	59.21%	Households	1,272	13,165	36,238
				Services	12.04%	16.97%	15.11%	Median Home Value	\$263,474	\$279,538	\$311,423
				Blue Collar	25.03%	25.73%	25.68%				

^{* 2022} Demographic data derived from ESRI

