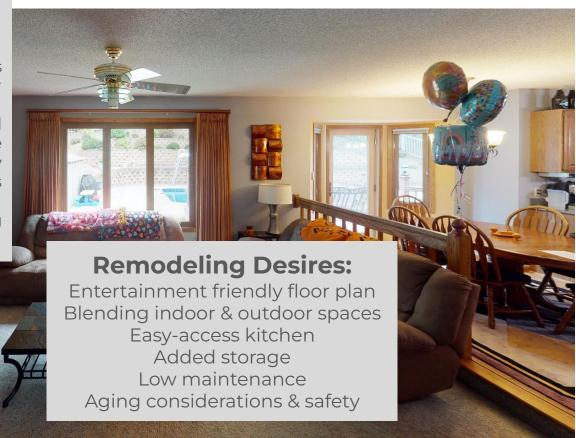
## Entire House

\$250,000 to \$500,000

### Client Wishlist

### Client Story Make A Splash!

Our empty nest homeowners were ready to start over on their 1990 home. With a backyard pool and deck, they wanted their indoor space to enhance their outdoor living space. They love hosting family and friends and were ready to make a splash with a better functioning floor plan.



### Pain Points - Disjointed Spaces



Hard to be the life of the party - if you are separated off on your own.

While hosting frequent gatherings, the homeowners would get frustrated by how **disjointed** the main level was.

The dining room, living area, and kitchen were closed off from each other which didn't encourage mingling during gatherings. The dining room was to the front of the house separated from the kitchen and living room - and the party!


### Pain Points - Drab and Dark Kitchen

The **kitchen was small and drab** like it didn't want to be at the party. With limited counter and storage space, the existing kitchen was challenging to do meal prep or host big gatherings.

It also didn't have a brightness to naturally pull you into the kitchen to cook.



### Pain Points - Unappealing Front Entry

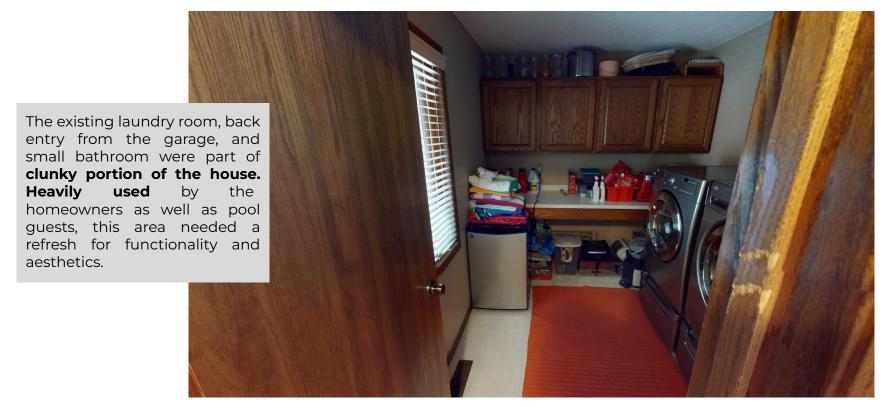


### Pain Points - Underused & Unsafe Spaces



The awkward sitting room toward the front of their home was **rarely used** (except now to store some grandchild's toys). The once-popular sunken living room was **cumbersome to traffic flow.** The step down was a cause of concern for safety during gatherings or when grandkids were at the house. Goal was to optimize this space for better traffic flow.

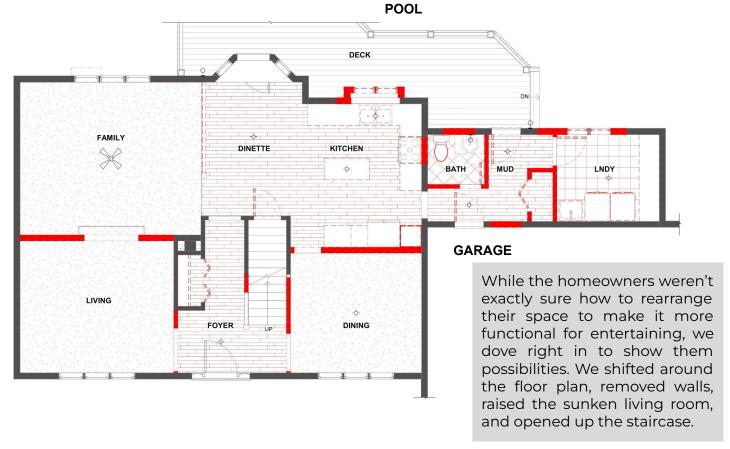
### Pain Points - Clunky Back Entry - Laundry Room

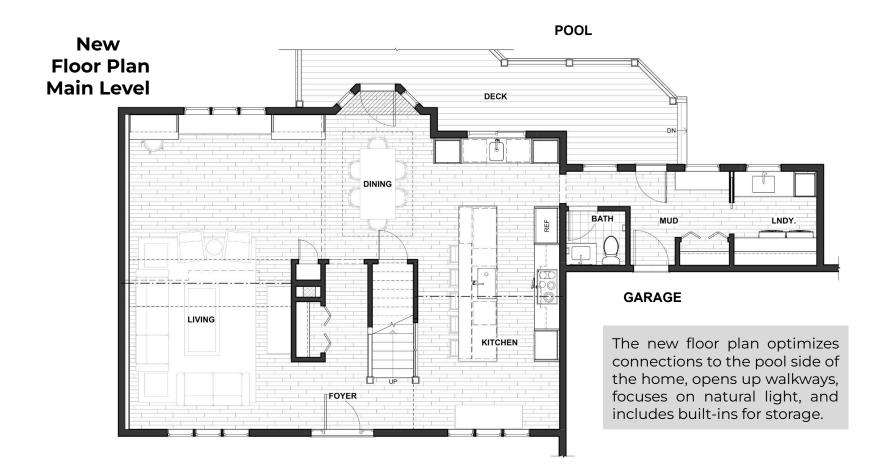


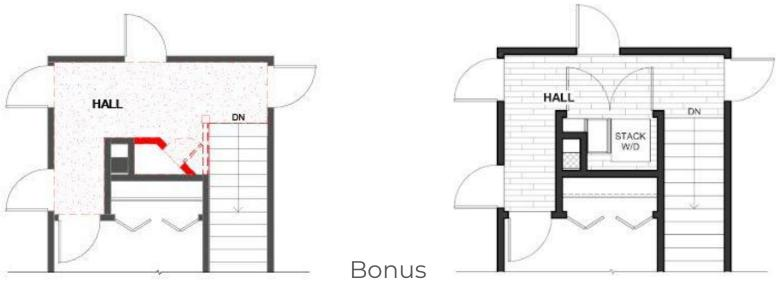
# Original Main Level Floor Plan

With Demo Notations

### Floor Plans







**Floor Plan**With Demo
Notations

Laundry Room Upper Level

Floor Plan

Sometimes, it's all about the little things - like dual laundry rooms.


### Presenting Concepts to the Clients

Our clients were interested in simple coastal colors and durability.


With a palette of white, grays, and blues; the setting **reflected the relaxed spirit of being near water**.

Easy-to-maintain finishes and lots of thoughtful storage were selected to make clean-up short and sweet.





### Designed To Make A Splash!





### Solution - Bright & Connected Space

- Open
- Connected
- Bright
- Modern
- Cohesive

#### Before






### Solution - Function & Aesthetics


#### Before






- Aesthetically appealing and highly functional open floor plan
- Built-in cabinetry and benches for organized storage
- One-level living for easier and safer traffic flow
- Increased focus on the backyard connection
- Unified luxury vinyl flooring

### Solution - Party Clean-up With Style



- Relocated main floor bathroom to enhance entry into the kitchen, natural light, and access to the pool.
- Bathroom has a fun flooring selection to add some flair.
- Laundry near back entry is maintained and updated to handle the extra towels from pool guests.
- Luxury vinyl flooring handles water with ease.
- Window light optimized as much as possible.



### Solution - Aging In Place



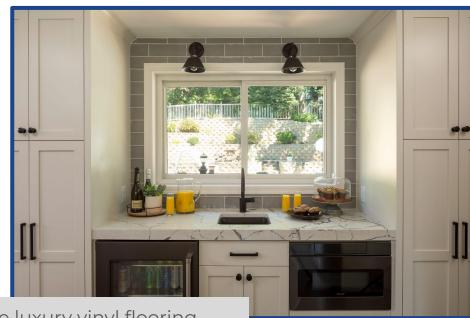
Before

- As a consideration to aging in place, an awkward corner closet on the second level was converted into a high-performing laundry center. The stacking washer and dryer set eliminates extra stairs to wash clothing and sheets.
- Raising the sunken living room floor to a unified level makes the main level a safer area for daily living especially if physical mobility becomes a concern.



### Solution - Low Maintenance, Easy Care





Durable and cohesive luxury vinyl flooring

- Beautiful, easy-to-clean quartz countertops and backsplash
- Simple lines for efficient housework patterns

### Obstacles - Building in Storage

#### Back-entry Drop Zone



A place for everything: Incorporating thoughtful storage was a project goal to keep the space clutter-free. Built-in benches, buffets, bookcases, and desks allow for organized storage throughout the main level.



Living Room Desk, Bench & Bookcase



### Obstacles - Welcoming Entry

Before

The original front entry was dark and dated. A project goal to create a space to be more welcoming and connected to the rest of the main level. Opening up the far side wall invites more light to now span the space from all directions. The new railings, stair treads, and posts match other aesthetic elements.





### Craftsmanship -Kitchen Details

The kitchen is definitely the home's focal point. It's the combined details for this backdrop that creates an exceptional experience cooking and entertaining. Selecting beautiful - yet durable pieces - elevate this project's craftsmanship to enjoy for years to come.

- Quartz slab backsplash not only gives an artistic element, but also makes clean-up extremely easy.
- Custom cabinetry highlights personalized and thoughtful organization to suit our homeowners approach to cooking and entertaining. Two tones in coastal colors keeps the space light and airy.
- Thickened countertop edge makes the island commanding, yet balanced, for the space.
- Black accents like light fixtures, pot filler, and hardware provide definition and striking accents.



# Making A Splash With Our Homeowners!

garage, to the laundry and additional upstairs laundry. Every aspect in every room turned out flawless. When asked what they could've done differently or better, with a thing."







